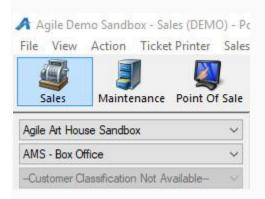
How To Sell A Ticket Pack In AMS

Want to learn more? Sign up today for our ATSU Learning Webinar: Everything You Need To Know About Ticket Packs and Customer Benefits.

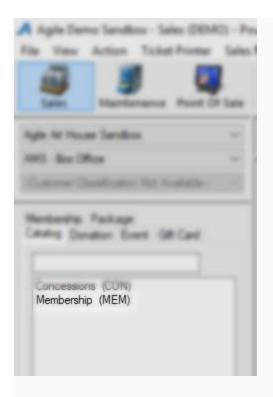
Selling ticket packs in AMS is easy, but there are a few steps that are required in order for the customer to be able to access the benefits online.

1. Log in to Sales in AMS.



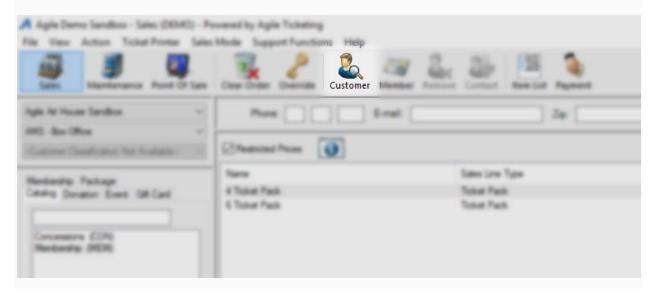
2. Select the Catalog tab, and then select the Program that your ticket pack is built under (i.e. Membership, Merchandise, etc.)



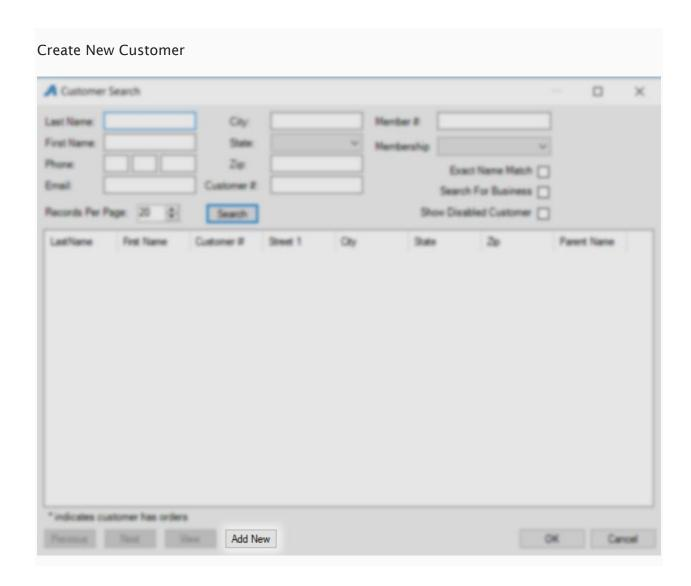


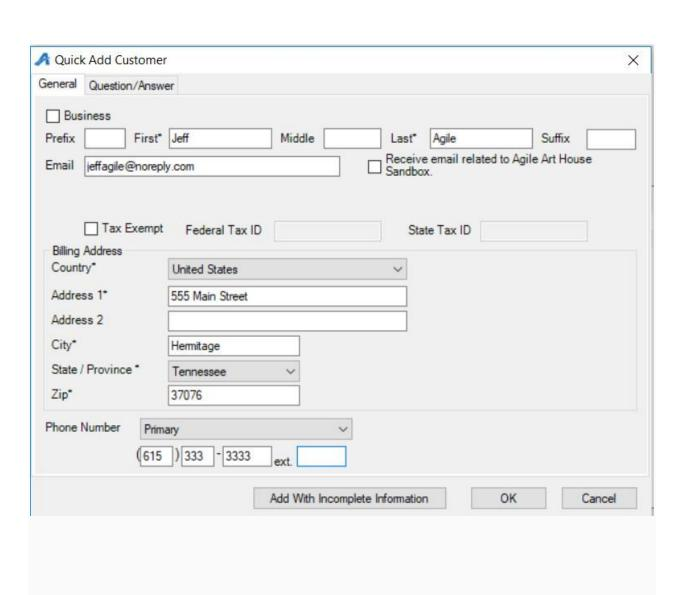
- 3. Choose the Ticket Pack that you wish to sell.
- 4. Before you process the order, click the Customer icon to search for the customer. If they are not an existing customer in the system, you <u>MUST</u> create a new Customer Record.

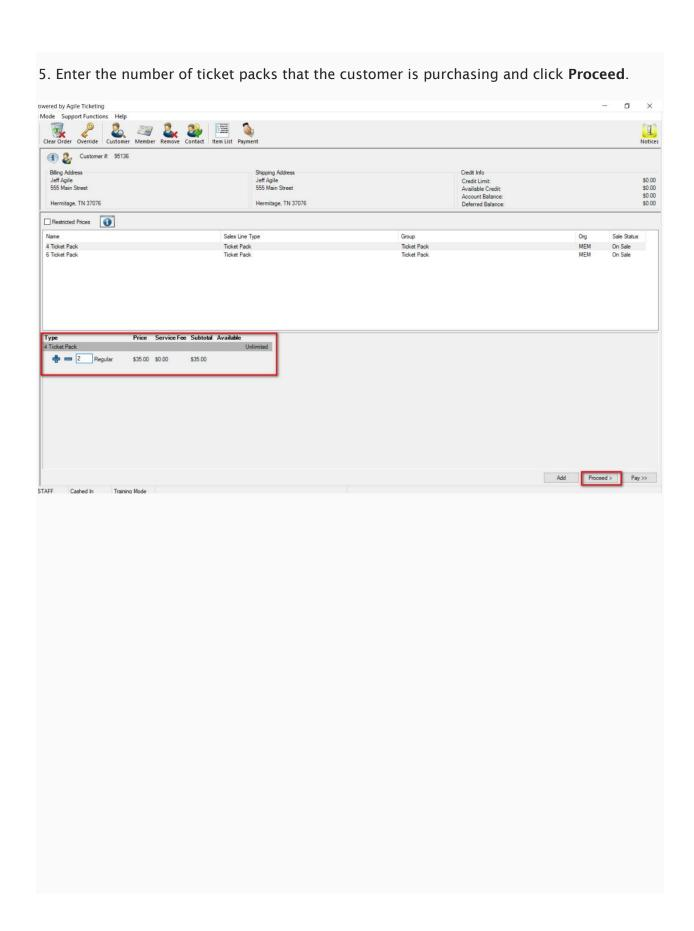
 You <u>MUST</u> include the customer's name and email address, as this is how the customer can access their ticket pack benefits online.



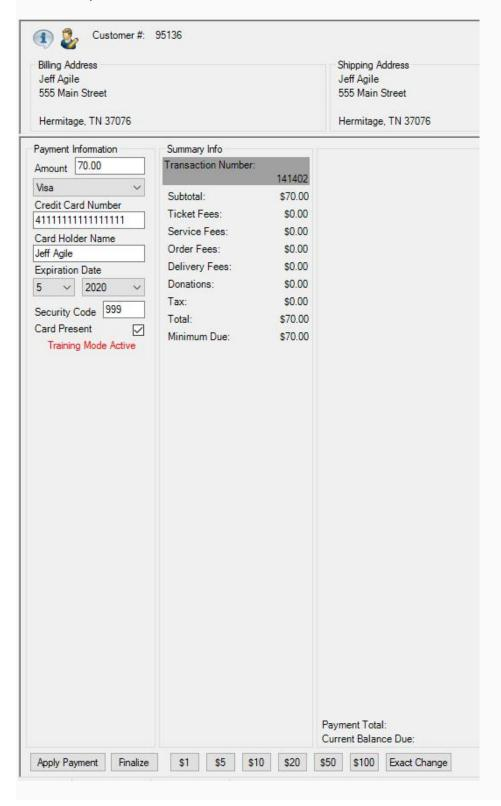
Search for Customer OR 0 A Customer Search Last Name: Aph Obr Henter E First Name State Plune Zer Exact Name Hatch Enalt Customer # Search For Business [] Recents For Page: 25 Search Show Dissabiled Customer [] LastYane Fret Name Costomer 8 Street 1 State Ze Farent Name 387 37076 Agrie 84111 4129 Central ... TN Agile Ticketi... HERMITAGE * Agile 74008 3810 Central... HERMITAGE TN 37076 Joe 84110 4124 Central HERMITAGE TN 37076 Agile Ticketi Agle Jon. STOR CHRIS. HERRITAGE Adm 94200 Thi 270% Aple * Agle Toketi. \$4109 \$100 Caresa. HERRSTAGE TN 270% "indicates customer has orders CH Carcel Add Term







6. Take Payment and finalize the order.



7. Once the order is complete, the customer will be able to access their ticket packs by logging in with their email address.

CLICK HERE_to learn how to Redeem Ticket Packs.